# MORPHOLOGICAL AND BIOCHEMICAL ASSESSMENT OF EIGHT OLIVE **GENOTYPES GROWING IN POTOHAR REGION OF PAKISTAN**

## Muhammad Saad Qureshi<sup>1</sup>, Rashad Waseem Khan Qadri<sup>1,\*</sup>, Muhammad Jafar Jaskani<sup>1</sup> and Rashid Ahmad<sup>2</sup>

# <sup>1</sup>Institute of Horticultural Sciences, University of Agriculture, Faisalabad, Pakistan; <sup>2</sup>Department of Agronomy, University of Agriculture, Faisalabad, Pakistan

\*Corresponding author's e-mail: waseemrana 83pk@yahoo.com

The present study was conducted to characterize eight olive genotypes (local and exotic) growing in Potohar region (Salt Range) of Pakistan. The genotypes "BARI Zaitoon-I", "Earlik I", "Earlik-II", "Frantoio", "Mariana", "Nocellara", "Naqvi" and "Sorani" were collected from different locations of Potohar. On the basis of morphological attributes, maximum leaf length was observed in genotypes "Mariana" (6.26 cm) and "BARI Zaitoon-1" (6.24 cm), while maximum leaf width was observed in genotypes "Frantoio" (158 cm) and "Naqvi" (153 cm). Regarding fruit weight, maximum fruit weight was measured in "Mariana" (5.41 g) while the minimum fruit weight (0.93 g) was observed in genotype "Earlik II". In biochemical assessment of fatty acids composition, palmitic acid (13.80-10.12%), palmitoleic acid (2.08-1.03%), oleic acid (77.14-70.47%) and linolenic acid (1-0.21%) were found in mentioned ranges. Similarly, total polyphenols and peroxidase value found in selected genotypes were in following ranges 321-144 mg kg<sup>-1</sup> and 15-3.03 meq of  $O_2/kg$ , respectively. The information from study revealed that biochemical profiling of olive genotypes could be helpful for olive oil processing industry and for breeders to conduct their future breeding programs.

Keywords: Oleaceae, genetic diversity, olive genotypes, Potohar Plateau, fatty acids, oil quality

## **INTRODUCTION**

Olive (Olea europaea L.) is an evergreen tree originated from the Mediterranean area (Poljuha et al., 2008). It belongs to family "Oleaceae" consisting of 30 genera and more than 600 species. It is an essential dietary part of the Mediterranean people. Olives are rich source of oils and fatty acids. Olive is a highly cross pollinated plant having a wide range of biodiversity, with more than 1200 genotypes (Bartolini et al.,1998). This huge diversity is an important source to develop modern olive genotypes which are enriched in oil (Hegazi et al., 2012). Due to its diversity, olive is successfully cultivated in Mediterranean areas, Arabian peninsulas, temperate areas and subtropical regions of the world. Nowadays, its production is taken into geographical zones which were considered inadmissible areas for olive cultivation like Angola, South Africa, India, Australia, Pakistan and China.

Olive can play its essential role in our country's economy. It is evaluated that Pakistan's aggregate household edible oil use is around 2.9 million tons. Approximately, 67% of this consumption is met by imports. Annually 38 billion rupees are spent for this purpose. Thus, giving careful consideration to increase the olive cultivation in Pakistan can help saving foreign reserve. In Pakistan, domesticated olive is grown commercially on large scale. In Pakistan, it is locally known as Khat (Brahavi), Showan (Pashtu), and Kow (Sindhi,

Saraiki and Punjabi) and Zaitoon (Urdu). In the recent decade, a few imported olive cultivars were effectively acclimatized in Peshawar, Kashmir, Swat (KPK), Fort Sandeman (Baluchistan) and in Potohar areas of Punjab. It is estimated that about 45 million olive trees are present in these areas, which showed the huge potential of this crop in Pakistan (Khaliq et al., 2019).

Potohar area is an arid region of Pakistan which is enriched with natural vegetation (Akram et al., 2019). Potohar region (Salt range) is a sub mountainous area with arid subtropical climate. Its annual average temperature is 22.3°C while annual average rainfall is 519 mm (http://en.climatedata.org/location/1308/). A minimum and maximum temperature of 2°C and 43°C was recorded in the winters and summer season during this study, respectively. The olive growing in Potohar Region vary cultivars both physiologically, morphologically and variation exists among tree, endocarp, fruit, leaf, oil content, oil attributes, selffertilizing ability, yield, vulnerability to specific diseases and so forth. However, there is ambiguity and confusion about the characteristics of olive trees developing in this area (Ozkava et al., 2008). So, the existence of wide hereditary patrimony in olive developing Potohar area requires specific and defined techniques for cultivar characterization and identification (Leva, 2009).

Globally olive cultivars are influenced by soil types and microclimates of an area. Moreover, different climactic and non-climatic factors including growing practices, cultivars, handling and storing, processing and harvesting time influence the oil attributes of the olive genotypes. Keeping in view the above statements the objectives of the study were to (1) determine variation in olive genotypes based on phenotypic qualitative traits, (2) determine variation in olive genotypes based on morphological quantitative traits, (3) determine the biochemical profiling of olive genotypes (4) find correlation between the olive biochemical traits and (5) provide useful information to breeders about local and exotic genotypes for future breeding programs.

#### MATERIALS AND METHODS

*Plant materials and experimental sites*: The study was conducted during year 2014-16, on 8 olive genotypes growing in Potohar region (Salt Range) of Pakistan. The details of these 8 olive genotypes along with their name, collection site, latitude, longitude and elevation are given in Table 1.

*Morphological qualitative parameter*: For morphological parameters, 8-12 years old trees were selected. The trees received custom horticulture practices like pruning, pesticide application and ploughing. Additionally, the trees received two irrigations of water every month. Phenotypic qualitative traits regarding tree, leaf and fruit were evaluated as per "methodology for primary characterization of olive varieties" prescribed by IOC (Barranco *et al.*, 2000).

*Morphological quantitative parameters*: For quantitative analysis, the parameters like leaf length (cm), leaf width (cm), flowers in inflorescence (number), inflorescence length (cm), fruit weight (g) and pit weight (g)were measured.

*Fruit sampling for biochemical analysis*: Olive fruits were used to extract oil samples (5 kg for each locality). After harvesting fruit was taken to citrus sanitation laboratory, Institute of Horticultural Sciences, University of Agriculture, Faisalabad through a well-ventilated vehicle on the same day for extraction process. The samples on arrival were stored at 4°C till analysis.

*Oil extraction process*: The oil from fruit samples was extracted using the methodology defined by Pervez *et al.* (2013).

Quality chemical indices determination: The basic oil quality parameters i.e. free acidity, peroxide value, UV

absorptions at 232 nm and 270 nm) were determined as per methodology of European Community Commission Regulation (EEC, 2568/91).

*Total phenol determination*: Total phenol contents of the olive oil extracts were evaluated according to methodology prescribed by Mateos *et al.* (2001).

*Fatty acid composition*: Fatty acid composition of each olive oil sample was determined by the official method described by European Community Commission Regulation (EEC/2568/91).

*Statistical Analysis*: In phenotypic qualitative data, ten fruit characteristics of each olive genotype were observed visually and their mean was taken. In olive quantitative traits, single olive plant genotype was used as an experimental unit and three olive plants were taken as replicates. The experiment was laid out according to Completely Randomized Design (CRD) and differences among means were calculated by Tukey HSD test. While the correlation analysis between olive oil quality characteristics was observed by Pearson Correlation using Statistix8.1 software.

#### RESULTS

Morphological qualitative parameter: The genotypes showed notable differences in all the morphological quantitative characters (Table 2). In tree growing habit characteristics, the genotypes "BARI Zaitoon-I", "Earlik-I", "Nocellara" and "Naqvi" showed spreading habit while the "Earlik-II", "Frantoio" and "Mariana" showed spreading erect growing habit. Regarding canopy density, "BARI Zaitoon-I", "Earlik-II", "Mariana" and "Sorani" exhibited medium tree canopy density as compared to all other genotypes which had medium-dense tree canopy density. Similar vigor (medium) was observed for genotypes "BARI Zaitoon-I", "Mariana" and "Sorani" while "Earlik-II", "Frantoio" and "Naqvi" had medium-strong vigor followed by "Earlik-I" and "Nocellara" which showed medium-weak tree vigor, respectively. Regarding leaf shape, "BARI "Earlik-I", "Earlik-II", "Mariana" Zaitoon-I", and "Nocellara" had elliptic-lanceolate leaf shape while elliptic leaf shape was predominant in the remaining three varieties. Elliptic shaped fruit was observed in "Earlik-I", "Earlik-II", "Frantoio" and "Naqvi" followed by ovoid in "BARI Zaitoon-

Table 1. Description of genotypes along with collection areas and GPS data.

Genotype	Area	Location	Latitude	Longitude	Elevation
BARI Zaitoon I	Chakwal	BARI Research Station	32.55	72.43	521 m
Earlik-I	Talagang	Chinji National Park	33.04	72.48	386 m
Earlik-II	Balksar	Munday	32.59	72.40	496 m
Frantoio	KalarKahar	ManakPur	32.74	72.70	742 m
Mariana	ChoaSaidan Shah	DalelPur	32.43	72.50	733 m
Nocellara	PindDadan Khan	Sodian Gujjar	32.37	73.03	204 m
Naqvi	Lillah	Kandwal	32.33	72.39	217 m
Sorani	Chakwal	<b>BARI Research Station</b>	32.55	72.43	521 m

Genotypes	Growing	Canopy	Vigor	Leaf	Berry	Berry	Groves	Purpose
	habit	density		shape	shape	surface		to use
BARI Zaitoon-1	Spreading	Medium	Medium	Elliptic-lanceolate	Ovoid	Smooth	Medium	Oil
Earlik I	Spreading	Medium-Dense	Medium-Weak	Elliptic-lanceolate	Elliptic	Smooth	Medium	Oil
Earlik II	Spreading- Erect	Medium	Medium-Strong	Elliptic-lanceolate	Elliptic	Smooth	Medium	Oil
Frantoio	Spreading- Erect	Medium-Dense	Medium-strong	Elliptic	Elliptic	Rugose	Medium	Oil
Mariana	Spreading- Erect	Medium	Medium	Elliptic-lanceolate	Elongated	Rugose	High	Oil
Nocellara	Spreading	Medium-Dense	Medium-Weak	Elliptic-lanceolate	Ovoid	Rugose	Medium	Table
Naqvi	Spreading	Medium-Dense	Medium-Strong	Elliptic	Elliptic	Smooth	Low	Oil
Sorani	Erect	Medium	Medium	Elliptic	Elongated	Smooth	High	Dual

 Table 2. Morphological qualitative characters of olive genotypes under study collected from Potohar region (Salt range) of Pakistan.

I" and "Nocellara", and elongated in "Mariana" and "Sorani" respectively. Similar trend was obtained with stone surface. Fruit surface was predominantly smooth in five genotypes ("BARI Zaitoon-I", "Earlik-I", "Earlik-II", "Naqvi" and "Sorani") while the other three genotypes ("Frantoio", "Mariana" and "Nocellara") had rugose fruit surface. The groves on pit were medium "BARI Zaitoon-I", "Earlik-I", "BARI Zaitoon-I", "Earlik-II", "Frantoio" and "Nocellara" found in Potohar. For purpose to use six genotypes were suitable as oil purpose, except "Nocellara" and "Sorani" which served for table and dual purpose respectively.

Morphological quantitative parameter: The genotypes showed notable differences in all the morphological qualitative characters considered (Table 3). In leaf characteristics, maximum leaf length was observed in "Mariana" (6.26 cm) whereas minimum leaf length was observed in "Sorani" (4.57 cm). Leaf width was recorded maximum in "Frantoio" (1.58 cm) which was at par with "Naqvi" (1.53 cm). In flowers characteristics, highest flowers per inflorescence were recorded in "Frantoio" (19.16) and lowest in "BARI Zaitoon-I" (7.19) while maximum inflorescence length was recorded in "Naqvi" (3.70 cm) and minimum in "Sorani" (2.45 cm). In fruit parameters, maximum fruit weight was observed in "Mariana" (5.41 g), whereas minimum fruit weight was observed in "Earlik-II" and "Nocellara", having similar fruit weight (0.93 g). Regarding pit character maximum pit weight was recorded in

"Bari Zaitoon-I" (0.63 g) followed by "Naqvi" and "Mariana" (0.62 g).

*Oil basic quality parameters*: Peroxide value, free acidity, and UV absorptions reflect the basic quality parameters for olive oil samples under study (COI/T.15/NC No 3/Rev. 16, December 2016). The values range of peroxide value (11-3.2 meq.  $O_2 \text{ kg}^{-1}$ ), free acidity (0.2-0.3 %) and K232 (2.01-2.18 nm) and K270 (0.12-0.25), of the oil samples reveal their high quality and oxidative stability (Fig. 2, 3, 4 and 5). Based on all legitimate quality parameters, it becomes possible to declare all olive oil samples as commercially "virgin" grade, having low peroxide value, free acidity, K232 and K270 values.

The data shown (Fig. 1) demonstrate the total phenolic (TP) compounds in olive oil samples were calculated using Folin–Ciocalteu colorimetric assay. The reported values (144-321 mg gallic acid kg<sup>-1</sup>) depict a low to an average total phenolic content, inside the parameters defined for virgin olive oils, as reported by Servili and Montedoro (2002).

The fatty acid composition of the oil samples is given in Table 4. For all samples the values depict that distribution of fatty acids portrays standard ranges for virgin olive oil (COI/T.15/NC No 3/Rev. 16, December 2016). The data reveals that olive oil samples have an appreciable amount of oleic acid which was in range of 62-79% and significant levels of essential fatty acids i.e. palmitic (7-20%) and linoleic acid (6-16%). All fatty acids were in accordance with the standard

 Table 3. Morphological quantitative characters of olive genotypes under study collected from Potohar region (Salt range) of Pakistan.

Genotypes	Leaf length	Leaf width	Flowers in	Inflorescence	Fruit weight	Pit weight	
	( <b>cm</b> )	( <b>cm</b> )	inflorescence (No.)	length (cm)	( <b>g</b> )	( <b>g</b> )	
BARI Zaitoon-1	6.24 a	1.33 bc	7.19 h	3.04 b	3.05 c	0.63 a	
Earlik I	5.72 b	1.31 bc	17.66 c	2.57 cd	1.97 e	0.40 b	
Earlik II	5.47 c	1.25 c	17.84 b	2.50 d	0.93 f	0.39 b	
Frantoio	6.15 a	1.58 a	19.16 a	3.67 a	2.56 d	0.42 b	
Mariana	6.26 a	1.29 c	14.85 g	2.65 b-d	5.41 a	0.62 a	
Nocellara	5.71 b	1.38 b	16.43 f	2.98 bc	0.93 f	0.39 b	
Naqvi	5.87 b	1.53 a	17.08 e	3.70 a	3.73 b	0.62 a	
Sorani	4.57 d	1.12 d	14.73 h	2.45 d	2.34 e	0.33 b	

I akista	11.							
Genotypes	Palmitic	Palmitoleic	Stearic	Oleic acid	Linolenic	Arachic	Eicosenoic	Behenic
	acid	acid	acid		acid	acid	acid	acid
BARI Zaitoon-1	10.88 cd	0.55 f	2.08 d	77.14 a	0.81 b	0.34 d	0.21 c	0.11 c
Earlik I	11.33 c	1.25 d	1.95 e	73.04 bc	1.00 a	0.82 a	0.31 a	0.37 a
Earlik II	10.56 d	1.55 b	2.47 c	74.14 b	0.21 c	0.44 c	0.24 bc	0.04 c
Frantoio	13.39 a	1.03 e	1.95 e	74.83 ab	0.79 b	0.33 d	0.11 d	0.08 c
Mariana	12.53 b	2.08 a	2.79 a	74.02 b	0.76 b	0.54 b	0.28 ab	0.19 b
Nocellara	13.80 a	1.26 d	2.69 b	70.47 c	0.77 b	0.37 d	0.09 de	0.09 c
Naqvi	13.28 a	1.44 c	1.70 f	72.90 bc	0.76 b	0.22 e	0.03 e	0.08 c
Sorani	10.12 e	0.51 f	2.66 b	75.18 ab	0.86 b	0.49 bc	0.02 f	0.08 c

Table 4. Fatty acid composition of olive genotypes under study collected from Potohar region (Salt range) of Pakistan.

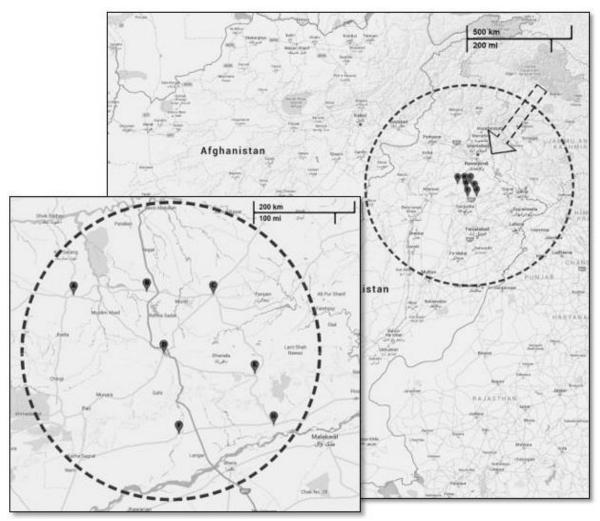


Figure 1. Map for sample collection in Pakistan. A–G locations (A=Talagang, B=Balksar, C=Chakwal, D=KalarKahar, E=ChoaSaidan Shah, F=Lillah and G=PindDadan Khan) are sites where wild olives were collected.

ranges of olive (*Olea europaea*) oils except linolenic acid which was above the fixed percentage (around 1.15% in Earlik I). (COI/T.15/NC No 3/Rev. 16, December 2016).

In our findings, significant correlation was observed in oil quality characteristics of olive genotypes collected from Potohar (Salt range) of Pakistan as shown in Table 5.

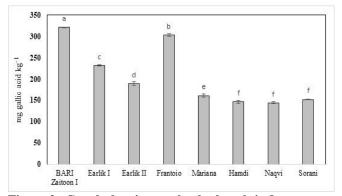


Figure 2. Graph showing total polyphenols in 8 genotypes collected from Potohar Region (Salt Range) of Pakistan.

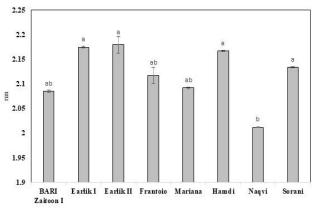


Figure 3. Graph showing spectrophotometric absorption at K232 in 8 genotypes collected from Potohar Region (Salt Range) of Pakistan.

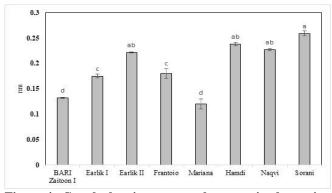


Figure 4. Graph showing spectrophotometric absorption at K270 in 8 genotypes collected from Potohar Region (Salt Range) of Pakistan.

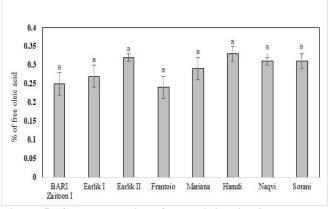


Figure 5. Graph showing free acidity in 8 genotypes collected from Potohar Region (Salt Range) of Pakistan.

 Table 5. Pearson's correlation coefficients of oil quality characteristics in 8 grapes genotypes form Potohar region (Salt range) of Pakistan.

	(Sur runge) of runistum												
	Arachic	Behenic	Eicos.	Free	K232	K270	Linolen.	Oil	Oleic	Palmitic	Palmit.	Peroxide	Total
	acid	acid	acid	acidity			acid	%age	acid	acid	acid	value	polyph.
Behenic	0.7153												
acid													
Eicosenoic	0.4578	0.6042											
acid													
Free acidity	0.1908	0.0574	-0.1210										
K232	0.5834	0.1511	0.1959	0.2404									
K270	-0.0388	-0.3892	-0.7736	0.5177	0.2928								
Linolenic	0.2013	0.4514	-0.2005	-0.1204	-0.1305	-0.0474							
acid													
Oil	-0.0568	0.1065	0.2317	0.2396	0.1435	-0.2672	0.2039						
percentage													
Oleic acid	0.0239	-0.0423	0.2342	-0.4973	-0.1810	-0.4666	0.1003	0.2509					
Palmitic	-0.4093	0.0135	-0.1001	0.1546	-0.2484	-0.0061	0.0256	-0.0454	-0.7075				
acid													
Palmitoleic	0.0835	0.2771	0.3594	0.3774	-0.1091	-0.1526	-0.3744	-0.2302	-0.5680	0.6105			
acid													
Peroxide	0.2345	0.0347	-0.2420	0.7499	0.1815	0.4740	-0.0200	-0.0225	-0.5949	0.2253	0.4924		
value													
Total	-0.1190	0.1022	0.4658	-0.6729	-0.0767	-0.6940	0.1022	0.3677	0.6724	-0.2121	-0.4344	-0.8968	
polyphenol													
Stearic acid	0.5294	0.0241	0.0840	0.4500	0.6178	0.2125	-0.0776	0.2153	-0.1709	-0.2426	0.0832	0.6773	-0.4314

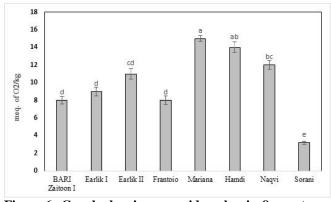


Figure 6. Graph showing peroxide value in 8 genotypes collected from Potohar Region (Salt Range) of Pakistan.

In these olive oil traits, free acidity showed a strong positive correlation (r = 0.7499) with peroxide value. Similarly, behenic acid also showed strong positive correlation (r = 0.7153) with arachic acid. However, total polyphenols showed its positive correlation (r = 0.6724) with oleic acid while it showed its highest negative correlation (r = -0.8968) with peroxide value. The other highest negative correlation (r = -0.7736) was observed between ficosenoic acid and K270.

### DISCUSSION

There are numerous distinguishing techniques that are used in olive trees to evaluate its diversity. Among them morphological and biochemical techniques are of great concern. In morphological techniques, there are certain qualitative and quantitative traits that can be assessed only through physical observations like agronomic traits (Kareem et al., 2018; Nafees et al., 2015, 2017, 2018, 2020; Sharief et al., 2019). These traits are of great significance as they are used for breeding programs to improve existing genotypes (Haider et al., 2015; Naqvi et al., 2015; Akram et al., 2019). In fruit plants, the climatic conditions like rainfall, temperature and humidity play their significant role in fruit qualitative and quantitative attributes (Haider et al., 2018; Akram et al., 2020), and in olives, climatic condition affects its oil composition (Qarnifa et al., 2019; Romero et al., 2016). All the olive genotypes grown under Potohar region of Pakistan showed significant variations in qualitative traits like growing habit, canopy density and tree vigor. In our study, the genotype "Sorani" showed erect growing habit while all others genotypes "BARI aitoon-I", "Earlik-I", "Nocellara" and "Naqvi" showed spreading while genotypes "Earlik-II", "Frantoio" and "Mariana" showed spreading erect growing habit.As far as tree canopy density and vigor characteristics are concerned most of the genotype had medium to medium dense canopy density and had medium weak to medium strong vigor. These characteristics depend upon the genetic

makeup of an organism as similar in olive trees. Our findings were in consonance with those of Ebiad and Abu-Qaoud (2014) who found most of the olive genotypes had medium vigor, spreading growth habit and medium canopy density in his study.

The leaf shape commonly observed in olive genotypes growing on Potohar region of Pakistan had elliptic-lanceolate and elliptic shapes. The results are in league with the outcomes of Al-Ruqaie et al. (2016) who reported similar results in 8 olive genotypes grown in Saudi Arabia. However, berry shape was the great varying trait of olive genotypes grown in this area. The genotypes 'Earlik-I'', "Earlik-II", "Frantoio" and "Naqvi" growing in this region had elliptic while genotypes "BARI Zaitoon-I" and "Nocellara" had ovoid elliptic and "Mariana" and "Sorani" had elongated shapes. This characteristic is considered most suitable character for discriminating genotypes. These morphological results were also in consistent to other investigators (Hannachi et al., 2008 and Poljuha et al., 2008). The results were like those of Fayek et al. (2014) who reported similar results while comparing Egyptian olive clones with the international genotypes. A smooth fruit surface with medium grooves on pit was predominantly found in most of studied olive genotypes. Similar differences in seed of olive genotypes were also reported by Hartmann and Papaioannou (1971), Fouad et al. (1992), Del Rio and Caballero (2008) and Fayek et al. (2014). However, some stone characteristics can fluctuate due to external environmental factors (Poljuha, 2008) and the fruit maturity characters varies with climatic conditions, cultivation practices and with cultivation zone (Gharbi et al., 2015).

In quantitative attributes, huge variations were observed in leaf length, leaf width, flowers in inflorescence, inflorescence length, fruit weight, and pit weight parameter of selected olive genotypes. The variations in these traits may be due to exogenous factors including environmental (temperature, light, humidity & precipitation) or may be due to cultivation technology (fertilizers and cultural practices) (Shahzad *et al.*, 2013; Mahmood *et al.*, 2014). The variations in fruit weight and pit weight are of extreme importance as the traits are the agronomic traits and are required for breeders to improve genotypes production.

In the world, olives are grown for oil, table or for dual purpose. In Potohar region of Pakistan, "Nocellara" was the only genotype which was used for table purpose while another genotype "Sorani" was used for both table and oil (dual) purpose. The remaining all genotypes in this area were growing for oil purpose. In the world, the increasing trend of growing oil genotypes is for oil consumption due to increase in consumption pattern and higher consumer demand for oil usage. Trentacoste and Puertas (2011) also reported that in Mendoza province of Argentina 61 olive accession were grown by farmers, most of which were used for oil purpose and least of them were used for dual purpose. Sensory characteristics bitterness and pungency mainly depends upon the phenolic compounds present in the oil. The intensities of pungency and bitterness in the cultivars varies with the concentration of phenolic compounds in cultivars (Pedan et al., 2019). Olive genotypes are classified as extra virgin olive oil as per classification parameters cited by Boskou (2006). The parameter values (acidity, peroxide value, absorbencies in ultra-violet, fatty acid composition) are used to evaluate oil quality were within the IOC trade standards. The total polyphenols recorded in olive genotypes grown in Potohar were in range of 144-321 mg gallic acid kg<sup>-1</sup>. The results were in resemblance with the findings of Del Carlo et al. (2004) who pointed out that virgin olive oil stability against oxidation is due to the presence of phenolic substance. The results were comparable to the finding of Ocakoğlu et al. (2009) who reported that the origin of plantation effects the phenolic contents even in oils of that variety.

Similarly, the fatty acid profile of the cultivars revealed that oleic acid and palmitic acid are most abundant fatty acids followed by linoleic acid, palmitoleic acid, stearic acid. Similar findings were observed by Talantikite and Aitamas (1998) who reported that oleic acid was the most abundant monounsaturated fat present in olive genotypes and its concentration varies with genotypes. It contributes in maintaining oil quality and stability. The variation in oleic acid is affected with fruit ripening stages and with the geographical location (Qarnifa et al., 2019). Moreover, genotype is one of the main factors affecting the composition of fatty acids in olive oil instead of sampling site, maturity and various other factors. The concentration of saturated and unsaturated fatty acid is also affected by ecological factors like genotype, temperature and precipitation (Esmaeili et al., 2012). The difference in oil composition may be due to the different fruit ripening stages (Inglese et al., 2009).

All the oil characteristics studied in olive genotypes grown in Potohar region of Pakistan were in accordance with trade standards of IOC. Similarly, good number of flowers in inflorescence were observed in the selected genotypes which indicates that these genotypes had high ability to produce commercial profitable crop (Mehri and Mehri, 2007; Hannachi and Marzouk, 2012). In Potohar climate of Pakistan, the genotype "Mariania" showed highest fruit weight and oil content of Mariana confirm its suitability to be used for oil purpose cultivars. The high fruit weight, pit weight and fatty acids concentration which confirms its suitability that it can be used as oil purpose.

*Conclusion*: Results of this study has provided important information about olive germplasm grown in Potohar region of Pakistan. The morphological agronomic traits observed in this study are helpful for breeders to evaluate and develop elite olive genotypes. Moreover, a detail biochemical profiling including fatty acid composition of olive genotypes will be helpful to promote Pakistan olive oil industry. Overall, the genotype "Mariana" showed highest fruit weight and maximum fatty acid composition which showed that this genotype has a great future potential and is performing very well under semi-arid climatic condition of Potohar.

### REFERENCES

- Akram, M.T., R.W.K. Qadri, M.J. Jaskani and F.S. Awan. 2019. Ampelographic and genetic characterization of grapes genotypes collected from potohar region of Pakistan. Pak. J. Agric. Sci. 56:595-605.
- Akram, M.T., R.W.K. Qadri, M.J. Jaskani and F.S. Awan. 2020. Phenological and physicochemical evaluation of table grapes germplasm growing under arid subtropical climate of Pakistan. Pak. J. Bot. 52: 1011-1018.
- Al-Ruqaie, I., N.S. Al-Khalifah and A. E. Shanavaskhan. 2016. Morphological cladistic analysis of eight popular Olive (*Olea europaea* L.) cultivars grown in Saudi Arabia using Numerical Taxonomic System for personal computer to detect phyletic relationship and their proximate fruit composition. Saudi J Biol Sci. 23:115-121.
- Barranco, D., A. Cimato., P. Fiorino., L. Rallo., A. Touzani., C. Castañeda., F. Serafín and I. Trujillo. 2000. World Catalogue of olive varieties. 2nd Ed. International Olive Oil Council., Madrid.
- Bartolini, G., G. Prevost, C. Messeri and G. Carignani. 1998. Olive germplasm: cultivars and world-wide collections. 1st Ed. FAO., Rome.
- Cuevas, J., K. Pinney and V. S. Polito. 1999. Flower differentiation, pistil development and pistil abortion in olive (*Olea europaea* L.). Acta Hort. 474:293-296.
- Del Rio, C. and J.M. Caballero. 2008. Preliminary agronomical characterization of 131 cultivars introduced in the olive germplasm bank of Cordoba in March 1987. Int. Symp. Olive Growing 356:110-115.
- Esmaeili, A., F. Shaykhmoradi and R. Naseri. 2012. Comparison of oil content and fatty acid composition of native olive genotypes in different region of Liam, Iran. Intl. J. Agri. Crop Sci. 4:434-438.
- European Commission Regulation (EC) No. 640/2008, amending regulation (EEC) no. 2568/1991, on the characteristics of olive oil and olive-residue oil and on the relevant methods of analysis. OJEC. L178. 2008. 11-16.
- European Community Commission Regulation (EEC) No. 2568/1991 on the characteristics of olive and olive pomace oils and their analytical methods. OJEC. L248. 1991. 1-83.
- Fayek, M.A., M.A. Abdel-Mohsen, S.I. Laz and S.M. El-Sayed. 2014. Morphological, agronomical and genetic characterization of Egyptian olive clones compared with the international cultivars. Egypt. J. Hort. 41:59-82.

- Fernández, E. C. 2019. Olive Nutritional Status and Tolerance to Biotic and Abiotic Stresses. Front. Plant Sci. 10:1-7.
- Fouad, M. M., O. A. Kilany and M. E. El-Said. 1992. Comparative studies on fruit characters of some olive cultivars under Giza condition. Egypt. J. Appl. Sci. 7:645-656.
- Gharbi, I., M. Issaoui, S. Mehri, I. Cheraief, S. Sifi and M. Hammami. 2015. Agronomic and technological factors affecting Tunisian olive oil quality. Agric. Sci. 6: 513-526.
- Haider, M.S., I.A. Khan, M.J. Jaskani, S.A. Naqvi, M. Hameed, M. Azam, A.A. Khan and J.C. Pintaud. 2015. Assessment of morphological attributes of date palm accessions of diverse agro-ecological origin. Pak. J. Bot. 47:1143-1151.
- Haider, M.S., I.A. Khan, M.J. Jaskani, S.A. Naqvi, S. Mateen, U. Shahzad and H. Abbas. 2018. Pomological and biochemical profiling of date fruits (*Phoenix dactylifera* L.) during different fruit maturation phases. Pak. J. Bot. 50:1069-1076.
- Hannachi, H. and S. Marzouk. 2012. Flowering in the wild olive (*Olea europaea* L.) tree (oleaster): Phenology, flower abnormalities and fruit set traits for breeding the olive. Afr. J. Biotechnol. 11:8142-8148.
- Hannachi, H., C. Breton., M. Msallem. S. B. Elhadj., M. El Gazzah. and A. Berville. 2008. Differences between native and introduced olive cultivars as revealed by morphology of drupes; oil composition and SSR polymorphisms: A case study in Tunisia. Sci. Hortic. 116: 280-290.
- Hartmann, H.T. and P. Papaioannou. 1971. Olive varieties in California. Calif. Agric. Exp. St. Bull. 720.
- Hegazi, E.S., A.A. Hegazi, A.A. Tawfik and H.A. Sayed. 2012. Molecular characterization of local and imported olive cultivars grown in Egypt using ISSR technique. J. Hortic. Sci. Ornamen. Plant. 4:148-154.
- Inglese, P., F. Famiani and M. Servili. 2009. I fattori di variabilitàgenetici, ambientali e colturalidellacomposizionedell'olio di oliva. Italus Hortus 16:67-81.
- International Olive Council. 2011. COI/T.15/NC No 3/Rev. 6, trade standard applying to olive oils and olive-pomace oils.
- Kareem, A., M.J. Jaskani, A. Mehmood, I.A. Khan, F.S. Awan and M.W. Sajid. 2018. Morpho-genetic profiling and phylogenetic relationship of guava (*Psidium guajava* L.) as genetic resources in Pakistan. Rev. Bras. Frutic. 40: e-069, doi.org/10.1590/0100-29452018069
- Khaliq, A., S.M.A. Shah, M. Akram, N. Munir, M. Daniyal, M. Irshad and S. Ahmad. 2019. Determination of oil contents from eight varieties of *Olea europaea* (Olive) grown in Pakistan. Nat Prod Res. https://doi.org/10.1080/14786419.2019.1566725

- Leva, A. 2009. Morphological evaluation of olive plants propagated in vitro culture through axillary buds and somatic embryogenesis methods. Afr. J. Plant Sci. 3:037-043.
- Mehmood, A., M.J. Jaskani, I.A. Khan, S. Ahmad, R. Ahmad, S. Luo and N.M. Ahmad. 2014. Genetic diversity of Pakistani guava (*Psidium guajava* L.) germplasm and its implications for conservation and breeding. Sci. Hortic. 172:221-232.
- Mateos, R., J. L. Espartero, M. Trujillo and J. Rios. 2001. Determination of phenols, flavones, and lignans in virgin olive oils by solid-phase extraction and highperformance liquid chromatography with diode array ultraviolet detection. J. Agr. Food Chem. 49:2185-2192.
- Mehri, H. and K.R. Mehri. 2007. The bioagronomic characteristics of a local olive cultivar Gerboui. J. Plant Physiol. 2:1-16.
- Nafees, M., M.J. Jaskani, I. Ahmad, Maryam, I. Ashraf, A. Maqsood, S. Ahmar, M. Azam, S. Hussain, A. Hanif and J.-T. Chen. 2020. Biochemical analysis of organic acids and soluble sugars in wild and cultivated pomegranate germplasm based in Pakistan. Plants 9:493, https://doi.org/10.3390/plants9040493
- Nafees, M., M.J. Jaskani, S. Ahmad, M. Shahid, Z. Malik and M. Jamil. 2017. Biochemical diversity in wild and cultivated pomegranate (*Punica granatum* L.) in Pakistan. J. Hortic. Sci. Biotechnol. 92:199-205.
- Nafees, M., M.J. Jaskani, S. Ahmed and F.S. Awan. 2015. Morpho-molecular characterization and phylogenetic relationship in pomegranate germplasm of Pakistan. Pak. J. Agri. Sci. 52:97-106.
- Nafees, M., M.J. Jaskani, S.A. Naqvi, M.S. Haider and I.A. Khan. 2018. Evaluation of elite pomegranate genotypes of Balochistan based on morphological, biochemical and molecular traits. Int. J. Agric. Biol. 20:1405-1412.
- Naqvi, S.A., I.A. Khan, J.C. Pintaud, M.J. Jaskani and A. Ali. 2015. Morphological characterization of Pakistani date palm (*Phoenix dactylifera* L.) genotypes. Pak. J. Agri. Sci. 52:645-650.
- Ocakoğlu, D., F. Tokatli, B. Ozen and F. Korel. 2009. Distribution of simple phenols, phenolic acids and flavonoids in Turkish monovarietal extra virgin olive oils for two harvest years. Food Chem. 113:401-410.
- Ozkaya, M.T., E. Ergulen, S. Ulger and N. Ozilbey. 2008. Molecular, morphological and oil composition variability within olive (*Olea europaea* L.) at semi-arid conditions. Biotechnol. Biotechnol. Equip. 22:699-704.
- Pedan, V., M. Popp, S. Rohn, M. Nyfeler and A. Bongartz. 2019. Characterization of phenolic compounds and their contribution to sensory properties of olive oil. Molecules 2041:1-19.
- Pervez, A., A. Bendini, M. Gulfraz, R. Qureshi, E. Valli, G.D. Lecce, S.M.S. Naqvi and T.G. Toschi. 2013. Characterization of olive oils obtained from wild olive

trees (*Olea ferruginea* Royle) in Pakistan. Food Res Int. 54:1965-1971.

- Poljuha, D., S. Barbara, B.B. Karolina, R. Marina, B. Kristina, K. Marin and M. Aldo. 2008. Istrian olive varieties characterization. Food Technol. Biotechnol. 46:347-354.
- Qarnifa, S.E., A.E Antari and A. Hafidi. 2019. Effect of maturity and environmental conditions on chemical composition of olive oils of introduced cultivars in Morocco. J. Food Qual. https://doi.org/10.1155/2019/1854539
- Romero, N., J. Saavedra, F. Tapia, B. Sep'ulveda and R. Aparicio. 2016. Influence of agroclimatic parameters on phenolic and volatile compounds of Chilean virgin olive oils and characterization based on geographical origin, cultivar and ripening stage. J. Sci. Food Agric. 96:583-592.

- Servili, M. and G. Montedoro. 2002. Contribution of phenolic compounds to virgin olive oil quality. Eur. J. Lipid Sci. Technol. 104:602-613.
- Shahzad, U., M.A. Khan, M.J. Jaskani, I.A. Khan and S.S. Korban. 2013. Genetic diversity and population structure of *Moringa oleifera*. Conserv. Genet. 14:1161-1172.
- Sharif, N., M.J. Jaskani, S.A. Naqvi and F.S. Awan. 2019. Exploitation of diversity in domesticated and wild ber (*Ziziphus mauritiana* Lam.) germplasm for conservation and breeding in Pakistan. Sci. Hortic. 249:228-239.
- Talantikite, M. and H. Aitamas. 1998. Acid compositions of the olives oil obtained from three Algerian olives. Olivea 5:29-31.
- Trentacoste, E. R.and C. M. Puertas. 2011. Preliminary characterization and morpho-agronomic evaluation of the olive germplasm collection of the Mendoza province (Argentina). Euphytica 177:99-109.

[Received 29 Nov 2019; Accepted 20 May 2020; Published (online) 17 July 2020]